Inseparable:


Room Acoustics and Sound Systems for the Worship Space



David Hosbach DSH Audio Visions LLC

RIEDEL hear the difference.

Scott Riedel Scott R. Riedel Associates, Ltd.



Maestro Lorin Maazel


Keynote Speaker, 106th AES Convention May 8, 1999 Everywhere in the universe there is light, almost nowhere is there sound, just silence. How privileged we are to be working with so rare and precious a material, how honored we must feel to help shape the language of the very soul of mankind.

I salute you, fellow movers and shakers of sound. Long may we prosper! Next to the Word of God, music deserves the highest praise.

The gift of language combined with the gift of song was given to man that he should proclaim the Word of God through Music.

Martin Luther

Keynote Speaker – Reformation circa 1517



WHY ARE WE HERE TODAY?

•We want to make our worship environment the best it can be...

For Spoken Word



For Music



For the Benefit of the Congregation (and to the Glory of God, of Course!)



Without Interruption or Distraction from NOISE



Aunt Tilly comes to church – the new or newly renovated church. The space looks great...bright, spacious, majestic. The organ sounds fantastic...big, full, *really reverberant*.

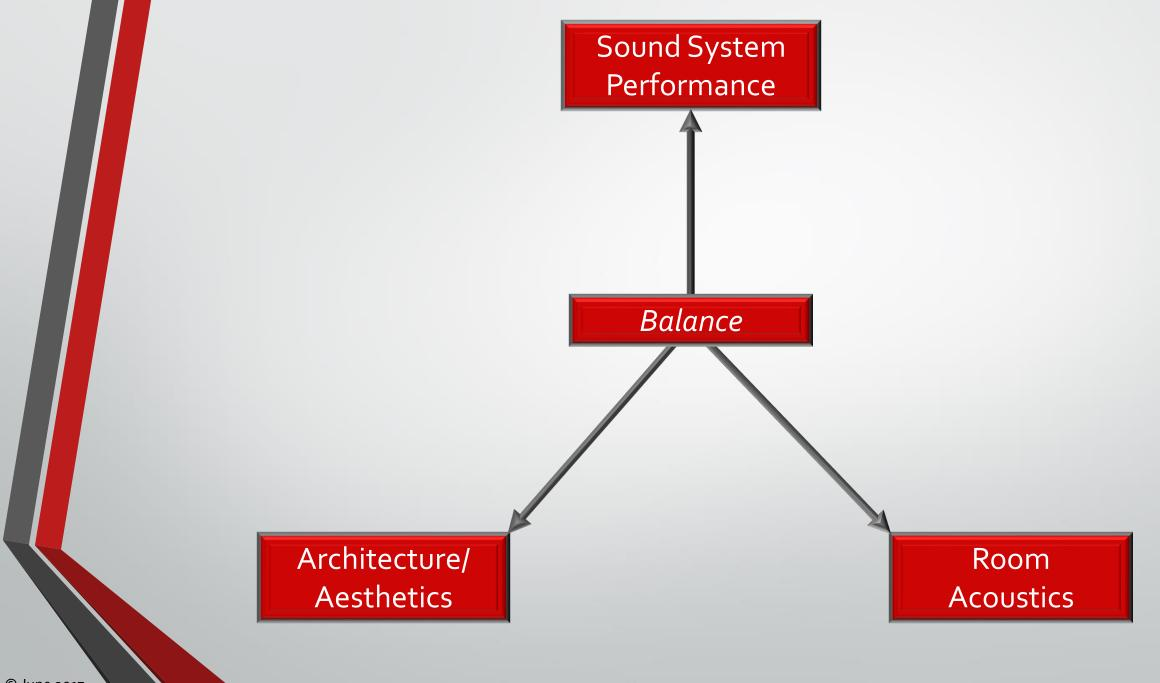
What about the spoken word (and song text for that matter)? If Aunt Tilly can't hear clearly, the majestic looking space and outstanding organ sound just do not matter.



© June 2017

We're going to look at science and application...

- Basic sound design
 - The sound field
 - Use the right type of loudspeaker and the right type of microphone, both applied properly
- Room acoustics
 - Reverberation is not the enemy, it's how sound is allowed to reflect
 - Absorb, diffuse, reflect, transmit
 - Room size does not matter
- Architecture
 - Wall shapes
 - Ceilings
 - Making all this tech stuff blend in!



© June 2017

The Science of Sound

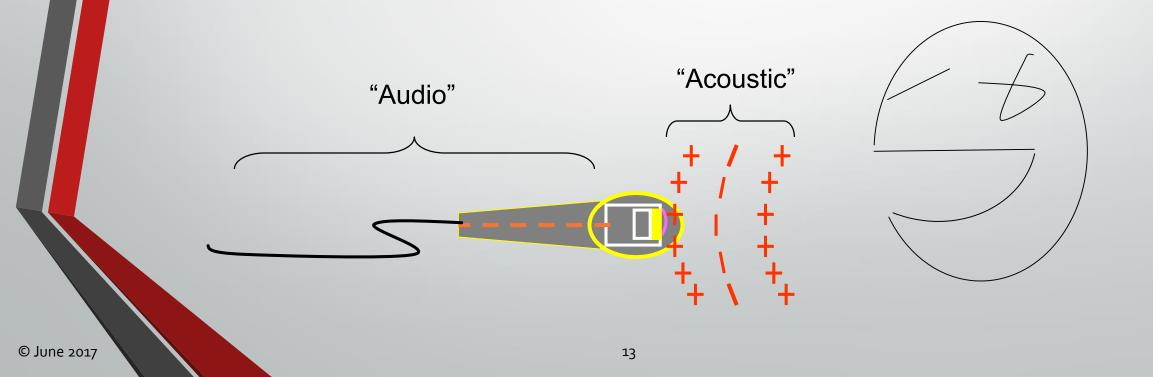
© June 2017

Sound Waves



Pressure zones

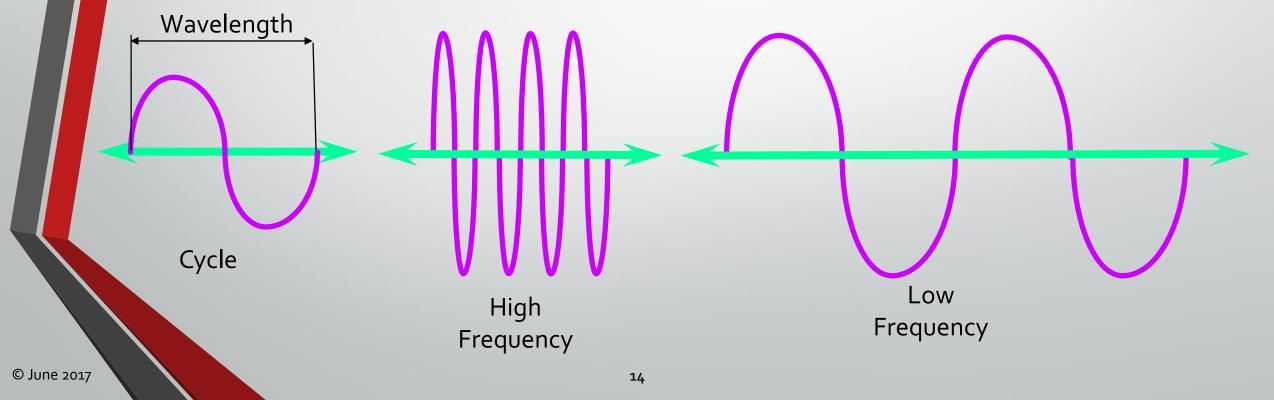
- *Very small* disturbances in atmospheric pressure.
- that travel away from the source at the *speed of sound* (~1,130 ft/sec)



Hertz (HZ)

- Hertz: One sound wave "cycle".
- Wavelength: The length of one Hertz, or cycle
- Frequency: Number of cycles per second, or pitch.





WAVELENGTH

FREQUENCY	WAVELENGTH
10,000 Hz	0.113 ft (1.4 in.)
2,000 Hz	0.57 ft. (6 in.)
1,000 Hz	1.13 ft. (14 in.)
500 Hz	2.26 ft. (27 in.)
100 Hz	11.3 ft.
20 Hz	56.5 ft.

- Wavelength: The length of one Hertz, or cycle.
- The longer the wavelength, the more difficult it is to control where that sound is going, and the more we are in danger of losing speech intelligibility.

Hertz (HZ)

- 20 Hz: Low end of sound audible to humans
- **30 80 Hz:** Subwoofer (boom-boom) sounds
- **150 Hz:** Low end of male voice speech
- **440 Hz:** 'A' above Middle 'C' on piano
- 1000 Hz (1KHz): `C' two octaves above Middle `C'; above the high end of soprano voice (music)
- 2-4KHz: Percussive sounds of voice consonants: 'K', 'T'
- **4186 Hz:** Top end of piano keyboard
- 6000 Hz: Sibilance `S'

The Decibel (dB)

- dB is a unit-less quantity...it is a ratio or comparison
 - o dB Threshold of hearing
 - 60-65dB Normal conversation
 - 75 dB Shouting
 - 95-100 dB Some musical instruments; loud home stereo
 - 110dB Sports stadium noise; Bar band sound system
 - 115-120 dB World-class touring rock n roll concert; pain
 - 130dB Permanent loss of hearing

Perceived Loudness

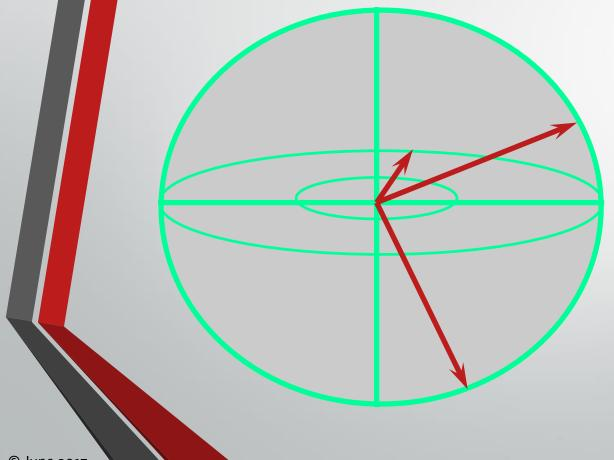
• To most people, SPL changes of 3 dB or less are usually indiscernible:





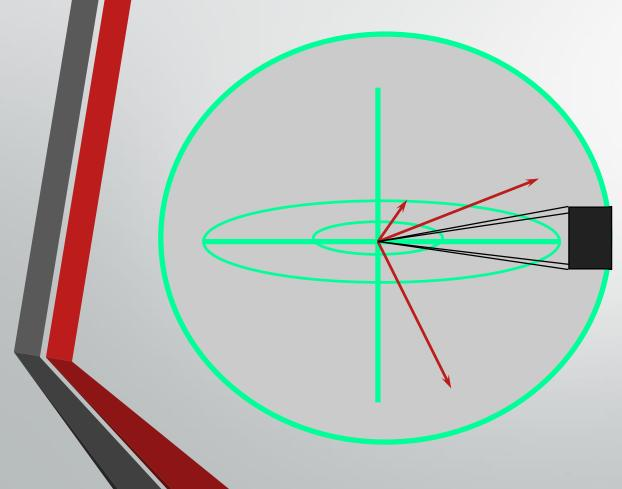
© June 2017

The Sound Field

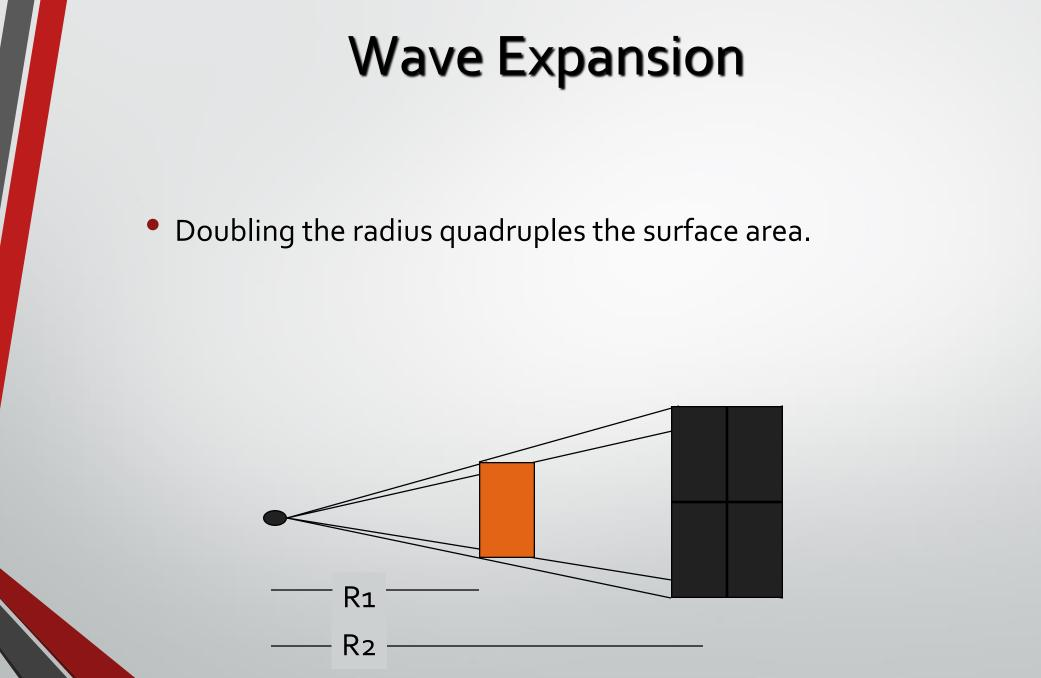


• Sound waves propagate spherically, or omnidirectionally.

Wave Expansion



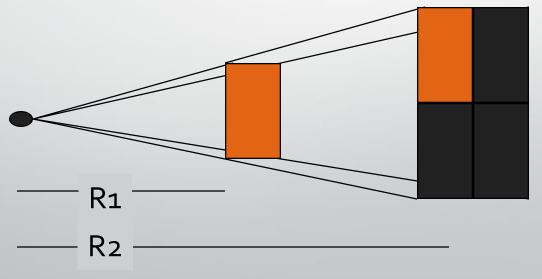
 As the distance from the sound source increases, the area covered by the sound wave increases.



© June 2017

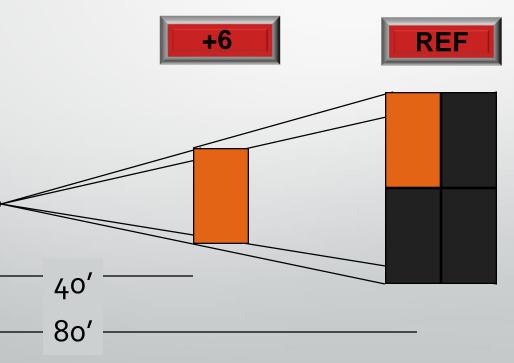
Wave Expansion

• If you quadruple the surface area, the energy decreases to one fourth.

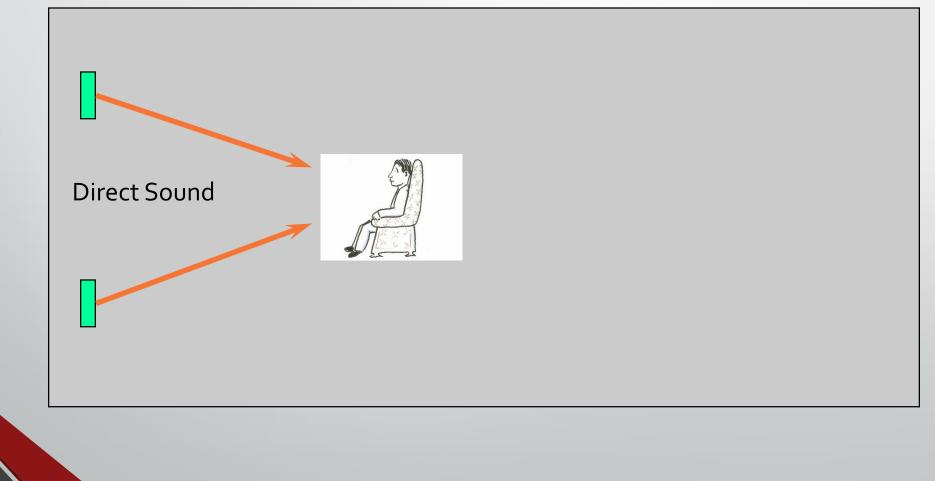


Wave Expansion

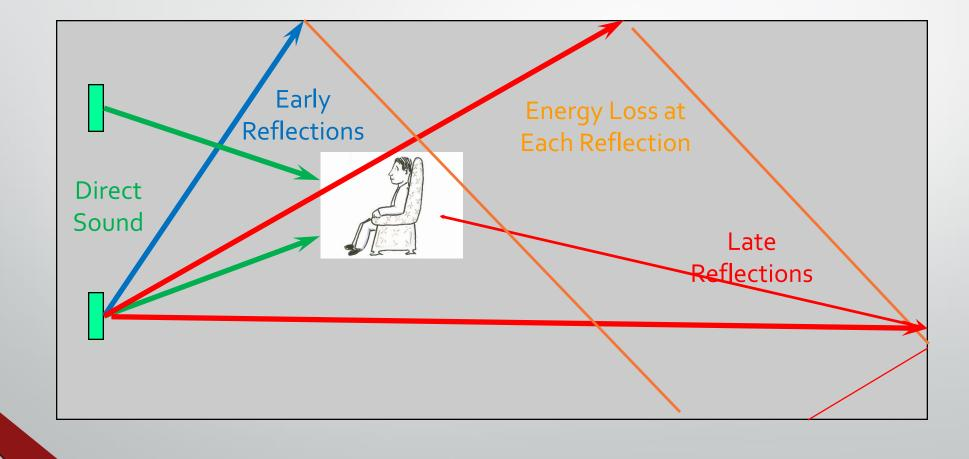
- Here the sound intensity will drop by 6 dB
- This is the principle of "Inverse Square Law"



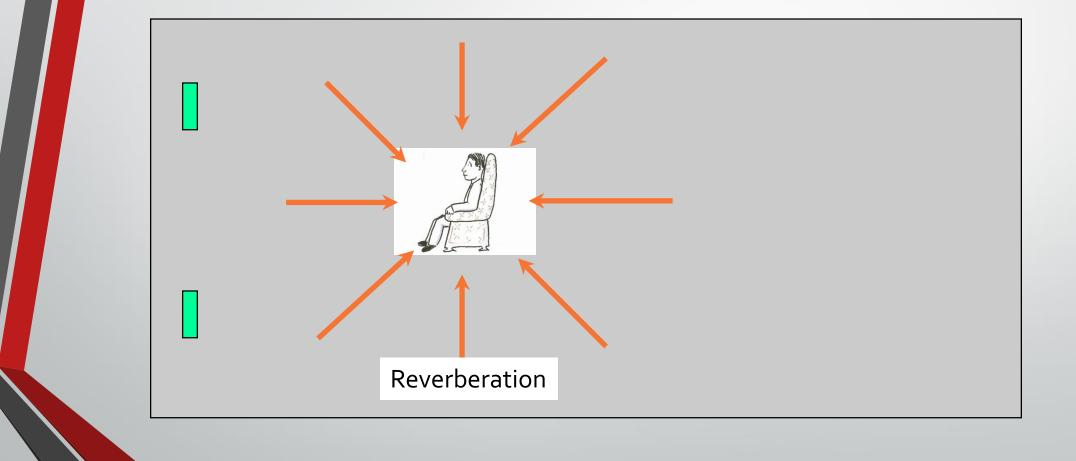
Indoor Sound Field

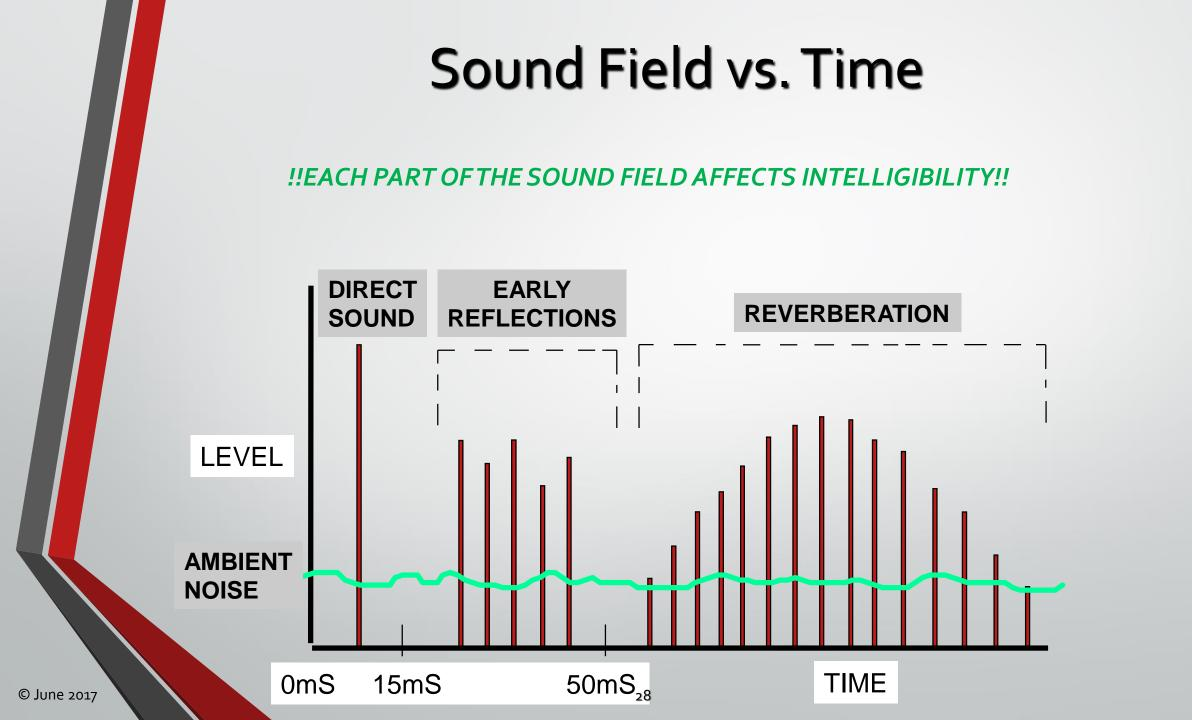


Direct & Reflected Sound



Direct & Reflected Sound

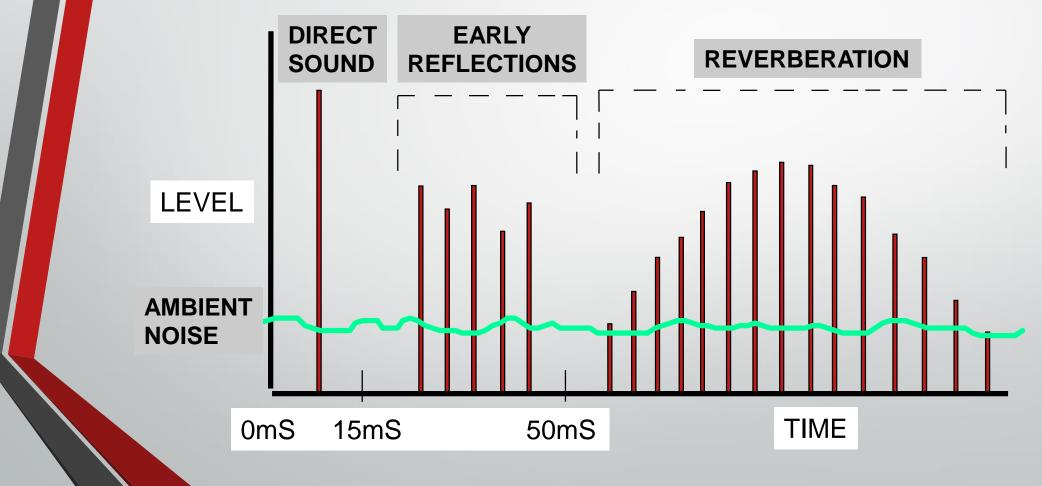




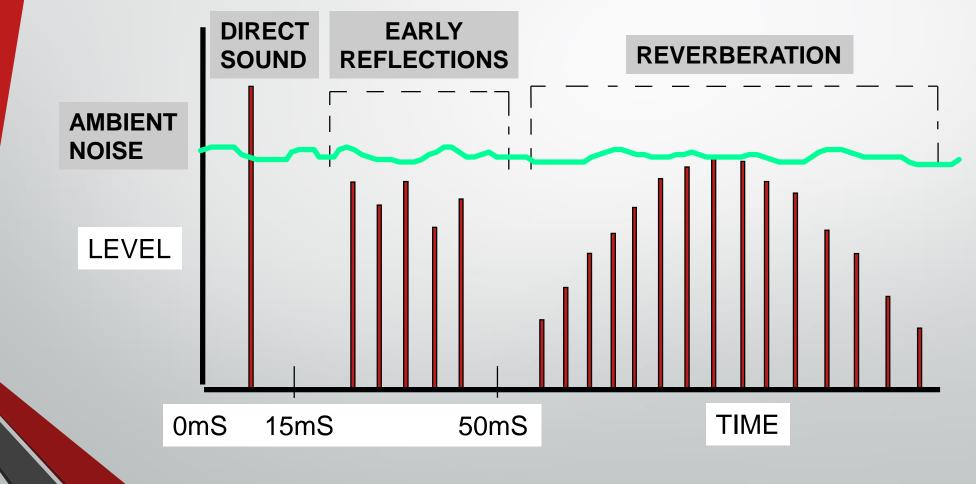
Intelligibility

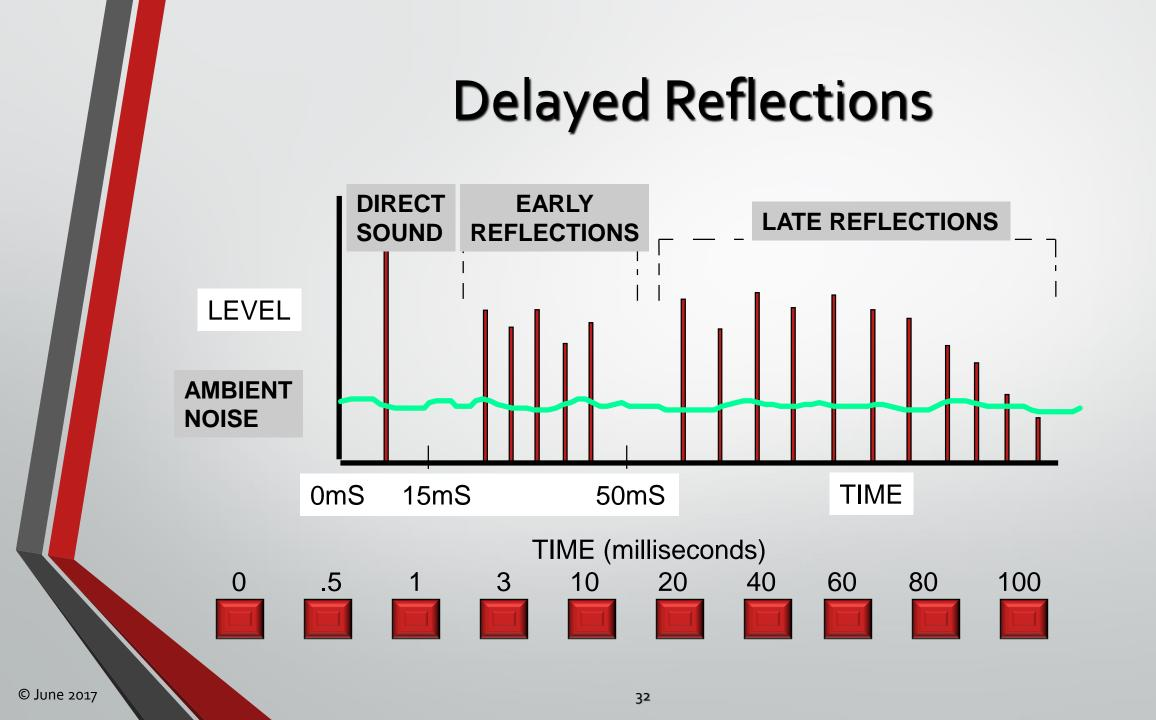
- Six factors affect intelligibility:
 - Acoustic signal to noise ratio
 - Delayed high-level reflections
 - Distance to source
 - Excessive reverberation
 - Loudspeaker system design
 - Misequalization

Acoustic Signal to Noise Ratio



Acoustic Signal to Noise Ratio





Distance to Source

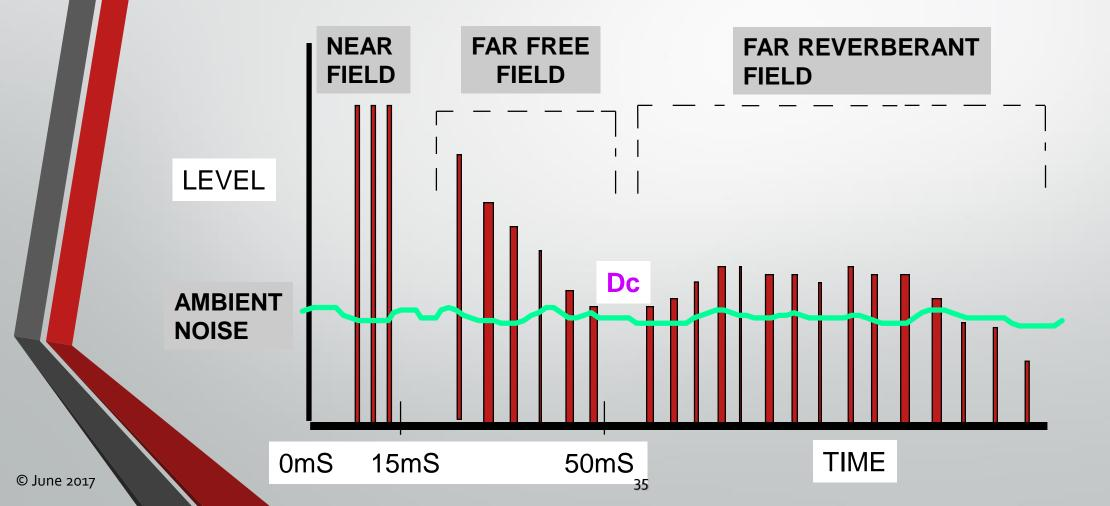
- The farther away you are, the more the SPL drops (Inverse Square Law)
- The farther away you are, the lower the S/N ratio
- The farther away you are, the more the reverberant field interferes

Excessive Reverberation

- RT-60: The time it takes for a sound to drop by 6odB from its loudest point
- Reasonable reverberation adds to the appreciation of music
- Too much reverberation is degrading to speech intelligibility
- In highly reverberant fields, *critical distance* is "critical".

Critical Distance

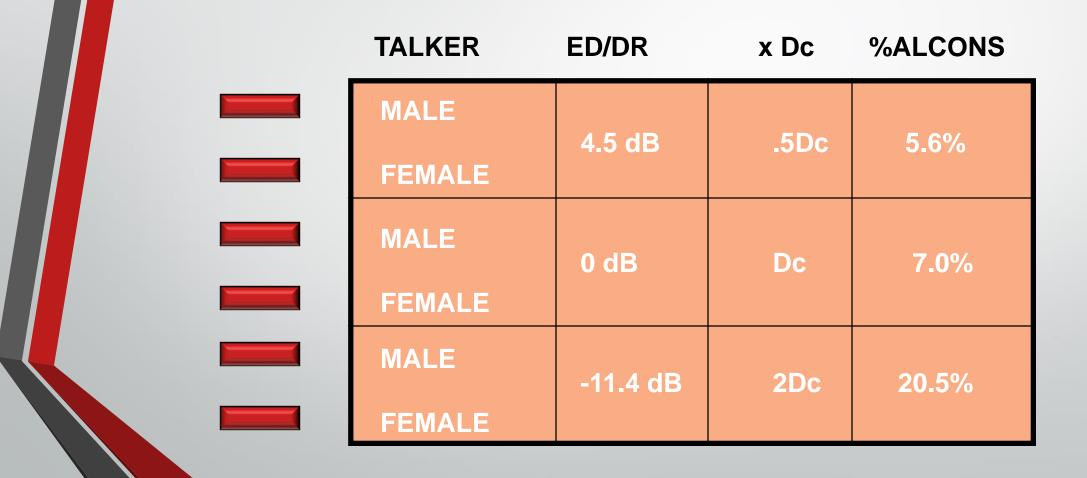
• The point at which the level of the direct sound is equal to the reverberant noise in the room.



Critical Distance

- When you're beyond critical distance
 - Perception of the sound source is reduced or eliminated
 - Speech cannot be understood
 - Music is no longer appreciated
 - Loss of intelligibility can be measured

Critical Distance



Increase Intelligibility

- Increase direct sound
 - Loudspeaker type and location
 - Point the loudspeakers at the people
 - The back of the loudspeaker should roughly face the acoustic source
- Decrease destructive reflections
 - Diffusive and absorptive surfaces in the right combination
 - Some early reflection is good for musical fullness and depth
- Decrease ambient noise level
 - HVAC systems
 - Pew cushions
- Ensure that 500 Hz 5 kHz is kept as smooth as possible
 - Loudspeaker and microphone selection

The Science of Room Acoustics

© June 2017


Room Acoustics


- Volume: How much air space?
- Room size: Large or small, size does not matter
- Room shape: Fan, cruciform, shoebox
- Construction materials: Do they...
 - Absorb?
 - Reflect?
 - Diffuse?
 - Transmit?
- Location of elements: What difference does it make?
- Real World Examples

Size Does Not Matter – Small



Size Does Not Matter - Large





Rectangle



Shoe Box



In the Round




Fan



Room Acoustics

- Ambient Noise Levels
 - Remember the earlier graphic?
 - A grade-school science experiment with your hands and whispers
- Wall Shaping vs. Absorption
- Focusing Reflections--Diffusion
- Fan / Shoebox / Reverse Fan Auralizations
- Real World Examples

Building Materials: Reflective




Building Materials: Reflective




Building Materials: Reflective



Building Materials: Absorptive



Building Materials : Absorptive



Building Materials: Absorptive & Diffusive






Building Materials: Diffusive




Building Materials: Diffusive






Brick & Mortar Diffusion



Location...Location...Location



Location...Location...Location





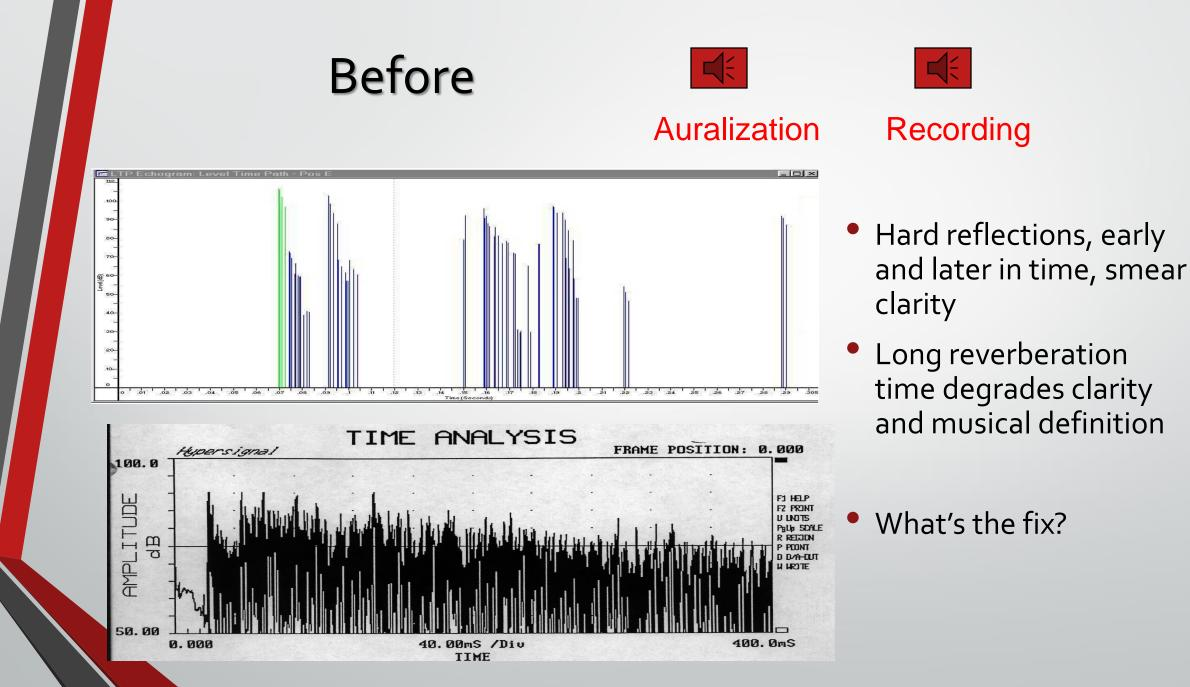
One More Location...



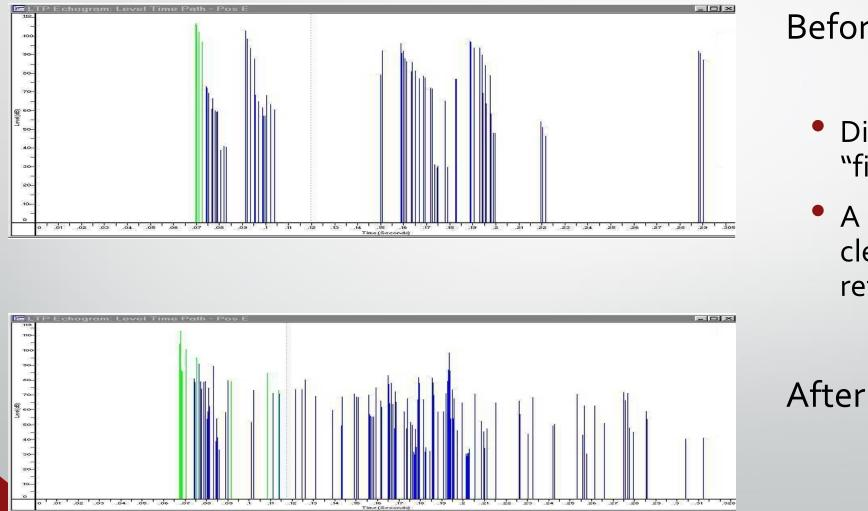
Application

© June 2017

The Church of St. Anydenom



Comparison: Computer model

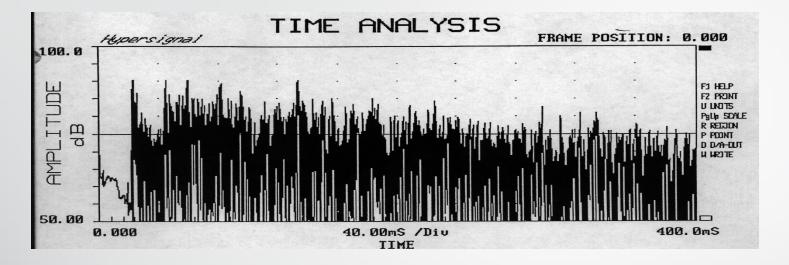


Before

- Diffusion helps "fill in the gaps"
- A little absorption cleans up the long reflection



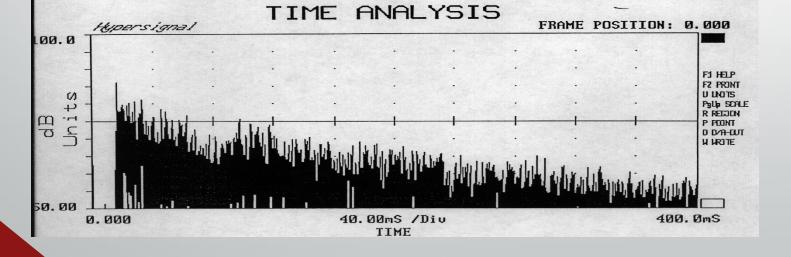
Comparison: Real world measurement





After

- We went from sound that goes on, and on, and on...
- To a very nice smooth decay
- Reverberant, full sound with clarity



64

© June 2017

Comparison : Audio recordings

Auralization



Before



After

Recording



Before




After

© June 2017

Reverberation is not always the enemy!



Late reflections and loudspeaker placement



67

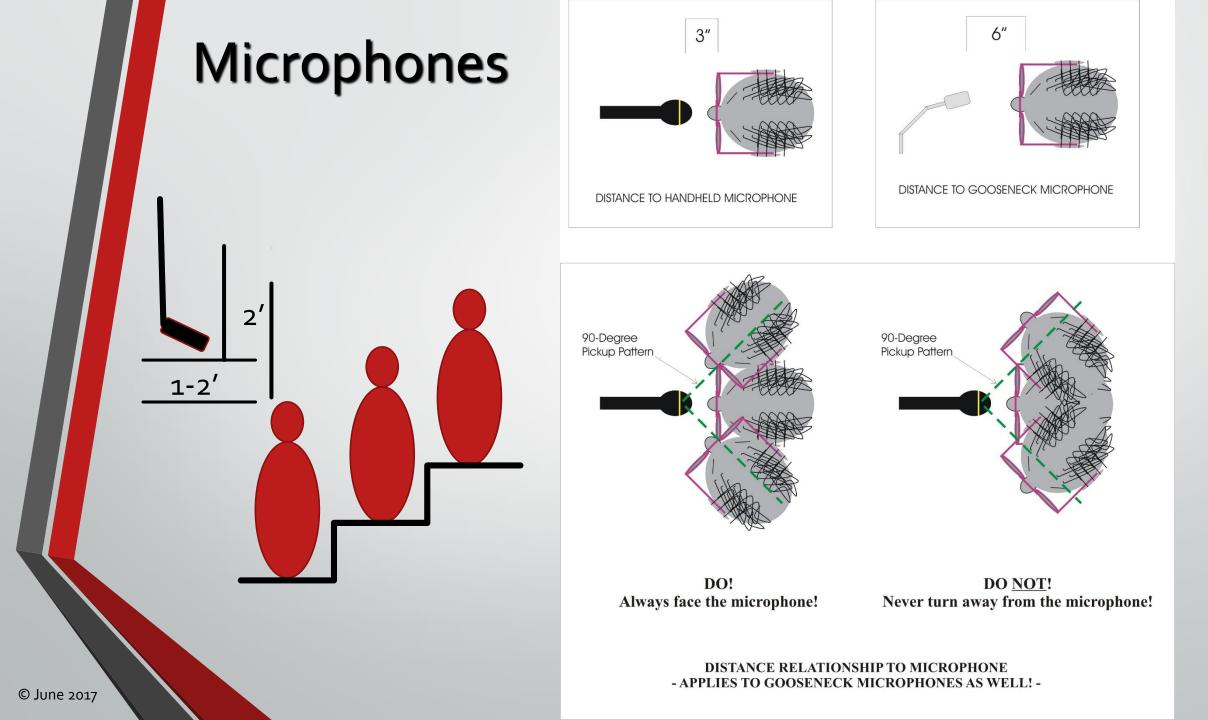
Achieving great sound in the worship space


- Tone projection: solid ceiling surface helps sound travel across room naturally
- Develop lively space with control
- Use and create wall shapes to create sound "splash" as opposed to sound "slap"
- Use absorption where necessary
 - Pew cushions seat bench only
 - Carpet and/or wall panels in strategic locations
- Don't ask for cathedral-like 4-second reverberation times in a 200-seat nave! The room won't support it!

Achieving great sound in the worship space


- Use the right type of loudspeaker, the right type of microphones, applied properly
- Lapel vs. earworn microphones
- Column-arrays vs. traditional horn-loaded loudspeakers

- All loudspeakers are not created equal when talking about sound quality, and so must be chosen for the application
- The same can be said for microphones
- You will usually get what you pay for in both cases











© June 2017













For Spoken Word



For Music



For the Benefit of the Congregation (and to the Glory of God, of Course!)



Inseparable:

Room Acoustics and Sound Systems for the Worship Space



David Hosbach DSH Audio Visions LLC

RIEDEL hear the difference.

Scott Riedel Scott R. Riedel Associates, Ltd.